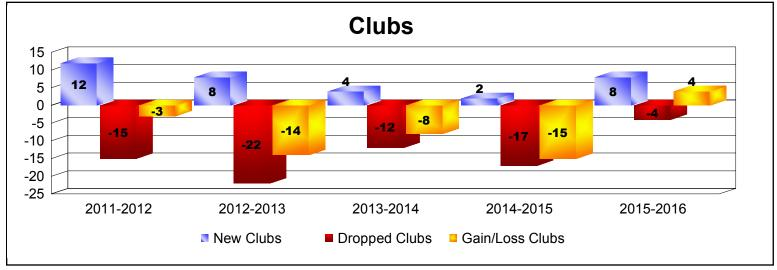
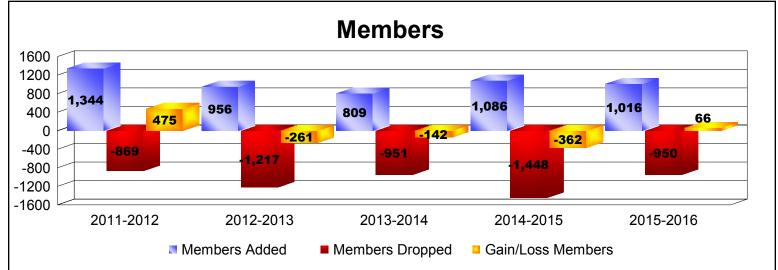
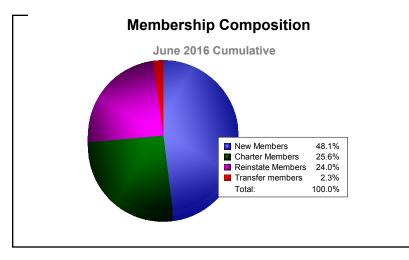
District 321 F

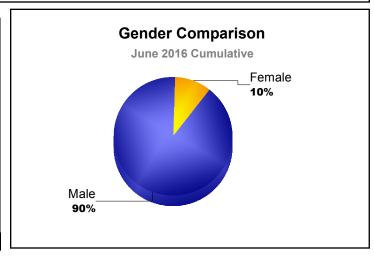
As of June 2016 Cumulative

Year	New Clubs	Dropped Clubs	Gain/ Loss Clubs	New Members	Charter Members	Reinstate Members	Transfer Members	Total Member Added	Total Members Dropped	Gain/ Loss Members
2011-2012	12	-15	-3	790	309	224	21	1344	-869	475
2012-2013	8	-22	-14	561	184	186	25	956	-1217	-261
2013-2014	4	-12	-8	455	149	184	21	809	-951	-142
2014-2015	2	-17	-15	442	197	430	17	1086	-1448	-362
2015-2016	8	-4	4	489	260	244	23	1016	-950	66
Average	7	-14	-7	547	220	254	21	1042	-1087	-45









MBR0065 Page 1 of 1 9/15/2016 10:43:27AM